

www.immunoway.com.cn

Hsp90 (PT0053R) PT® Rabbit mAb

CatalogNo: YM8026 Recombinant 🕅

Key Features

Host Species

Rabbit

MW • 85kD (Calculated) 85kD (Observed) Reactivity

Human,Mouse,Rat,

Isotype

IgG,Kappa

Applications
• WB,IHC,IF,IP,ELISA

Recommended Dilution Ratios

IHC 1:200-1000 WB 1:1000-5000 IF 1:200-1000 ELISA 1:5000-20000 IP 1:50-200

Storage

Storage*	-15°C to -25°C/1 year(Do not lower than -25°C)
Formulation	PBS, 50% glycerol, 0.05% Proclin 300, 0.05%BSA

Basic Information

Clonality	Monoclonal
Clone Number	PT0053R

Immunogen Information

Specificity Endogenous

Target Information

Gene name HSP9	90AB1
----------------	-------

Protein Name

Heat shock protein HSP 90-beta

Human 3326; P08238; Mouse 15516; P11499; Rat 301252; P34058;	Organism	Gene ID	UniProt ID
	Human	<u>3326;</u>	<u>P08238;</u>
Rat <u>301252;</u> <u>P34058;</u>	Mouse	<u>15516;</u>	<u>P11499;</u>
	Rat	<u>301252;</u>	<u>P34058;</u>

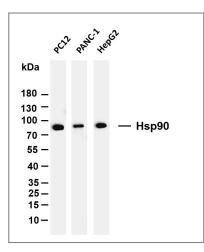
Cellular Cytoplasm, Nuclear

Localization

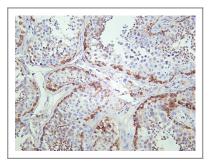
Tissue specificity Amygdala, Brain cortex, Colon, Colon carcinoma, Embryon

Function Function: Molecular chaperone. Has ATPase activity., PTM: Phosphorylated upon DNA damage, probably by ATM or ATR., similarity: Belongs to the heat shock protein 90 family.,subcellular location:Identified by mass spectrometry in melanosome fractions from stage I to stage IV., subunit: Homodimer. Interacts with TP53/p53 (By similarity). Interacts with UNC45A. Binding to UNC45A involves 2 UNC45A monomers per HSP90AB1 dimer.,

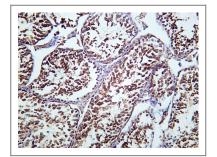
Validation Data



Various whole cell lysates were separated by 4-20% SDS-PAGE, and the membrane was blotted with anti-Hsp90 antibody. The HRP-conjugated Goat anti-Rabbit IgG(H + L) antibody was used to detect the antibody. Lane 1: PC12 Lane 2: PANC-1 Lane 3: HepG2 Predicted band size: 85kDa Observed band size: 85kDa



Human tonsil testis was stained with Anti-HSP90 rabbit Antibody



Mouse testis was stained with Anti-HSP90 rabbit Antibody

Contact information

Orders:	order.cn@immunoway.com
Support:	support.cn@immunoway.com
Telephone:	400-8787-807(China)
Website:	http://www.immunoway.com.cn
Address:	2200 Ringwood Ave San Jose, CA 95131 USA



Please scan the QR code to access additional product information: Hsp90 (PT0053R) PT® Rabbit mAb

For Research Use Only. Not for Use in Diagnostic Procedures.

Antibody | ELISA Kits | Protein | Reagents